

A Perforated Insignia Coding System - Page 14

# BNATOPICS

Official Journal of The British North America Philatelic Society

#### **GEORGE S. WEGG LIMITED**

## PHILATELISTS "STAMPS OF THE WORLD"

## WE BUY AND SELL STAMPS ~ COVERS ~ POSTCARDS

ALSO . . .

- ► Complete Line of Philatelic Supplies and Literature.
- ► Private Treaty Services.
- ► Auction Advisory Service.
- Auction Placement at No Cost to Customer.
- ▶ In-Store Specials and "Bargain Boxes".
- Regular GM (General Mailings) of Offers to Interest Collectors.
   Ask to be placed on our mailing list.
- ▶ Want List Service by Mail.
- Standing Order New Issue Services.
- Over 500 Worldwide Counter Books and Set Books in Our Store for Individual Selection.
- ▶ Specialists in B.N.A. and British Commonwealth.

WHETHER BUYING, SELLING, OR SEEKING INFORMATION AND ADVISE, PLEASE CONTACT US FOR ALL YOUR PHILATELIC NEEDS. WE WOULD BE PLEASED TO SERVE YOU.

## George S. Wegg Itd.

36 VICTORIA STREET
TORONTO, CANADA M5C 2N8
Telephone: (416) 363-1596-7







#### PUBLIC STAMP AUCTIONS

Featuring

## CANADA AND B.N.A. BRITISH COMMONWEALTH AND FOREIGN

Next Scheduled Auctions January, 1982 - March/April, 1982

Complimentary Catalogue of our next Auction on request

Catalogues and Prices Realized \$8 per year (Ontario residents add 7% sales tax)

#### CONSIGNERS

Material is being accepted at any time for upcoming Auctions. We offer moderate size lots, frequent Auctions and a 10% consigner's commission. Should you have material for sale, please contact us.

L.C.D. STAMP COMPANY INC.
Suite 104 (Mezz.) Sheraton Centre Hotel
100 Richmond Street West
Toronto, Ontario M5H 3K6
Phone (416) 862-8183

MEMBER: C.S.D.A., A.S.D.A.

## **TOPICS**



#### OFFICIAL JOURNAL OF THE BRITISH NORTH AMERICA PHILATELIC SOCIETY

BNAPS
ELECTED OFFICERS
See listing under

"The Business Side"

MEMBERSHIP COMMITTEE Chairman: Norman Brassler

CONVENTION COMMITTEE Chairman: C. Ronald McGuire

HANDBOOK COMMITTEE Chairman: Allan L. Steinhart

> STUDY GROUPS Coordinator: Larry Paige

> > REGIONAL REPRESENTATIVES

S.W. U.S.: Ed Richardson W. Canada: Trelle Morrow

#### SALES CIRCUIT

Manager: R. H. Jamieson P.O. Box 2, Stn. A Islington, Ontario Canada M9A 4X1

#### BOOK DEPARTMENT

Manager: William S. Pawluk P.O. Box 143 St. Vital Post Office Winnipeg, Manitoba Canada R2M 4A5

#### LIBRARY

Librarian: Harry Machum P.O. Box 1062 Lively, Ontario Canada POM 2EO Whole No. 385 SEPTEMBER/OCTOBER 1981 Vol. 38, No. 5

#### INDEX

The Editor's Page					. 3
The President's Corner					. 5
Letters					. 7
Canada: Domestic Rates and Postmarks				d)	. 9
Missent Letters					
Revenue Study Group					. 13
A Perforated Insignia Coding System					. 14
An Early 3¢ Small Queen Cover					. 19
New Military Camp Postmarks					. 20
When Prince Edward Island Joined Confederation	*				. 22
Patriotic Postcards					. 26
Centennial Definitives Study Group					. 29
Flag Cancel Study Group					. 35
BNAPS: The Business Side		×			. 38
Classified					. 40

Study Group List Pq. 5 Advertising Rates

Pg 24

#### BNA TOPICS

EDITORIAL BOARD

V.G. Geene (Hon. Chairman), Clarence Stillions (Chairman), Robert Carr, Derek Hayter, Mike Street

EDITOR

H. M. (Mike) Street, P. O. Box 7230, Ancaster, Ontario, Canada L9G 3N6

ADVERTISING MANAGER CIRCULATION MANAGER

Dave Dixon, P. O. Box 1082, Oakville, Ontario, Canada L6J 5E9 Robert E. Boudignon, P. O. Box 639, Copper Cliff, Ontario, Canada POM 1NO

Published Bimonthly at Ancaster, Ontario by the British North America Philatelic Association. Printed at Dundas, Ontario by Standard Forms.

Subscriptions are available only as part of membership in the British North America Philatelic Society. For information contact the Secretary, Edward J. Whiting, 25 Kings Circle, Malvern, PA. 19355 U.S.A.
Manuscripts should be double spaced - typewritten if possible, but help be bed

but legible handwriting is quite acceptable. Literature for review should be addressed to the Editor.

Opinions expressed are those of the writers and do not necessarily represent those of the Society or BNA TOPICS.

## THE EDITOR'S PAGE

by MIKE STREET

Wouldn't you know it? The first issue of TOPICS to be ready on time in several years, and no way to get it to the members. (No, we are not hiding behind the recent mail strike. Copies of the July/August issue were mailed, in the USA, on August 1, to the Chairman of the Board, the President, and the Chairman of the Editorial Board.)

Insult was added to injury when the strike ended. First there was an embargo on third class mail. The July/August copies were finally accepted by the Post Office on August 21, and even then it took another week for delivery to Ancaster and Dundas—a whole seven (7) miles away!

Because of the strike, we'll give the Post Office the benefit of the doubt on the last issue. For this and all future issues, though, I would like to hear from any readers who think their issues take too long to arrive. Drop me a card or note, to the address opposite, giving your membership number, your city, month of the issue, and the EXACT date of its arrival. This applies to members overseas as well.

Unfortunately for Editors, a postal strike doesn't change deadlines. It just makes it that much harder to meet them. Due to the delays mentioned above, it is now deadline time for this issue, before there has been time to get any reaction to the last one, which was the first issue for the new TOPICS crew.

There were a few mistakes, we know—and these will become fewer—but what we would really like to know is what you, the member, think about TOPICS. Do you like what you see? Comments, criticism and suggestions are welcome. TOPICS cannot be what you want it to be if you don't make your views known.

Following the President's column in the last issue there was a small ad asking for writers, etc. (It is on the last page of this issue.) There is a need for people who fit into any of the categories listed in the ad, but there is one area which is a bit more urgent than the others.

In both issues we've done so far, we've had a problem in getting good photographic prints from black and white negatives. It is very difficult to get the quality required from a commercial processor. Any member who has an active darkroom and who would be willing to help out with a few prints from time to time, is asked to contact me as soon as possible. The closer you live to Ancaster, the better, but beggars cannot (and will not) be choosers. Can you help?

Readers will note that this issue is a bit shorter than the last one. The main reason for this is lack of material—we cannot print what we do not have. We are hard at work building up a bank of articles from different sources, but other input is needed.

The common response to a request for a contribution to TOPICS is "I'm no good at writing articles!" Another response is "I don't have anything that people want to read about." In some cases, these responses are just excuses, but most people who use them really mean what they say.

To those who say that they don't know how to write, my reply is "Give me the information, the facts, in the best form you can. Leave the rest to the editing process." Did you know that most major newspapers and magazines have what is called a 'rewrite' desk? True. People who work at this desk will redo a story or article which is poorly written, and will write a story just from the information a reporter phones in.

To those who think that what they are doing will not be of interest to others, I usually reply "You may be right, but it interests you, so why shouldn't it interest someone else?" Part of my job is to decide what will be of the greatest interest to the most members, but without items from the members these decisions will not be required too often.

I don't intend to harp on this subject issue after issue. This is an open invitation to you to make a contribution to your magazine. As I said last time, TOPICS will be what you, the members, make it through your efforts.

## WANTED IMMEDIATELY

All of the following items for an immediate cash settlement at very generous prices:

- Stamp collections of any country (especially internationals and globals).
- 2) Postal history (covers) of the world pre-1900. Anything and everything wanted in early Canada.
- 3) Large post card collections (pre-1925 vintage).

If you have anything described above please contact us immediately or ship to our store registered mail. Larger lots preferred please.

#### WE OFFER:

- 1) A very large retail store well stocked with BNA material.
- Regular mail auctions.
- Mail order and want list service for B.N.A., U.S. and G.B. Stamps and Covers.

- PLEASE VISIT US SOON -

## Ameri-Can Stamp Studio

6048 YONGE STREET
WILLOWDALE, ONTARIO M2M 3W5
TELEPHONE (416) 226-2622

HOURS: 9:00 a.m.-5:00 p.m., Monday-Saturday

OWNER: SAM CASUCCIO

# THE PRESIDENT'S CORNER

by Jim Lehr

Last issue we discussed the new team of Editor, Advertising Manager and Printer for TOPICS. We also have a new Editorial Board composed of Clarence Stillions (Chairman), Bob Carr, Derek Hayter and Mike Street. We are still looking for another member from the West.

With Clarence's appointment to this job, the position of Membership Chairman became vacant. A long time member, Norman Brassler, has agreed to become the new Membership

Chairman.

Doris Hollingshead has run our Book Department for a number of years, including the recent dry spell when she had few books to sell. With a new job, and other responsibilities, she has finally had to relinquish this job. She leaves with much appreciation from us all for

a job well done.

We have appointed Bill Pawluk of Winnipeg as Book Department Manager, reporting to the President. The new Brandom/Vilter revenue book and the new Squared Circle Handbook are now available from Bill. In addition to these, we are working on several additional books. Incidentally, because all our publication and postage costs occur in Canada we have started to price our new books in Canadian funds.

By the time this issue is printed and mailed, the Ottawa Convention will be part of our past. If I didn't get a chance to talk with you there, or if you have comments, suggestions or complaints, do drop me a note. A

quick response is promised.

Regional Groups and Study Groups have long been the backbone of BNAPS. The Edmonton and Calgary groups have maintained a large active membership for many years, while the recently formed (1977) Northern California Chapter has a membership of over 30. The Middle Atlantic Chapter is fairly new but growing fast. If you are not near any of these groups, why not start your own group! Just contact our Second V.P., Bob Pratt, who is responsible for regional groups.

Many of my most rewarding experiences, to say nothing of the additions to my knowledge and collections, have come from my many years in the Revenue and RPO Study Groups. There is NO better way to keep on top



of your fields of interest than through these groups. Many of them are both large and active. The Revenue Group has about 200 members and a monthly newsletter. RPO's have over 70 members and publish a newsletter bi-monthly. I'm told that the newly formed Perfin Group already has about 50 members, and that Squared Circles, Flag Cancels, Military Mail and others are also active and growing. If you are interested in these areas of collecting, or want to consider forming a new Study Group in your field, write to Larry Paige, the Study Group Coordinator. Listed below is Larry's address, as well as those of the contacts for the Study Groups which are active:

#### STUDY GROUP COORDINATOR

Larry R. Paige 1145 Shillelagh Road Chesapeake, Va. 23323

#### CANADIAN REVENUES Wilmer C. Rockett

2030 Overlook Avenue Willowgrove, Pa. 19090 R.P.O.'s

David L. McKain 1518 Washington Avenue Parkersburg, West Virginia 26101

CANADIAN MILITARY MAIL John C. Campbell

1450 Ross Road Kelowna, B.C. V1Z 1L6

SQUARED CIRCLES
Glen F. Hanson
375 Jefferson Ave.

Winnipeg, Manitoba R2V 0N4
SMALL QUEENS

Don Fraser 1183 Warsaw Avenue Winnipeg, Manitoba R3M 1C5 PERFIN STAMPS OF B.N.A.

Michael Dicketts 61 Alwington Avenue Kingston, Ontario K7L 4R4

FLAG CANCELS Larry R. Paige 1145 Shillelagh Road Chesapeake, Va. 23323

## Canada, Newfoundland And Other B.N.A. Public Auctions

Basutoland, Falkland Islands and other British Commonwealth. Mint, Used, On Cover, Single Rarities, Collections, Accumulations Bought and Sold.

#### JOHN H. TALMAN

BOX 70, ADELAIDE STREET P.O.
TORONTO, ONT. M5C 2H8
PHONE (416) 863-1465

Visit our store at 35 Victoria Street, Downtown Toronto

#### MAIL AUCTIONS EVERY TWO MONTHS

- \* CANADA AND PROVINCES
- \* UNITED STATES
- \* BR. COMMONWEALTH
- \* FOREIGN
- \* LARGE LOTS

Subscriptions \$7.00 per year
Write today for our next sale
VANCE AUCTIONS LTD.

Box 267H - Smithville, Ontario, Canada LOR 2A0

### **CANADA**REVENUES

We have been revenue specialists since 1970. Our revenue stock is one of the largest in existence. Regular revenue sales and ReveNews bulletins. Latest fully illustrated revenue pricelists \$1.00, refundable

E. S. I. van Dam Ltd.

P.O. Box 300
Bridgenorth, Ontario, Canada
KOL 1HO

#### B.N.A. COVERS

We always have over 5,000 B.N.A. covers in stock

Selections gladly sent B.N.A.P.S members

on approval

#### NEW ENGLAND STAMP COMPANY

BNAPS

Established 1893

ASDA

643 FIFTH AVENUE SOUTH

NAPLES, FLORIDA, U.S.A. 33940

## **LETTERS**

At the last annual meeting (Texas) I made two suggestions:

1) Every Issue of TOPICS should list where the next convention is to be held, with details re hotel, date, etc. Further, note for several years thereafter the location where the convention is to be held, with dates, hotel and other details to be put in as soon as they are known. On more than one occasion I have had to phone Toronto to find where & when the next convention was to be held. People plan travel twelve months and more in advance, planning to meet friends and relatives, and in many cases they could include a BNAPS convention if they know about it in time.

Also members should know what years have been booked, and what years are open, so members who would like to have a convention in their home town could put in a bid. You could mention that conventions are alternated between Canada and the USA.

2) In every issue we should have a list of all the chairmen of the study groups. To read TOPICS, you would not know we have study groups. With a list in every issue, I am sure our study groups would find many members writing, asking to join. We should also show the fees charged for each group. Study groups listings should be included in the index.

> Stuart A. Clark Winnipeg, Manitoba

A coming events column is in the works, and BNAPS dates and locations will be prominent. Current thinking is to list only shows in Canada and the USA which will have a good showing of BNA exhibits, and/or a bourse with a high percentage of dealers who have a good stock of BNA material. Members will have to inform us IN TIME of these events. FIP sanctioned Internationals would also be included.

See the President's Corner in this issue for study group information. (It was also in the May/June issue which crossed your letter in the aftermath of the strike.) I intend to run the list regularly, but have not figured out the best way to do so yet.

Regarding the letter by Peter De Groot in the March-April '81 TOPICS. I am in accord.

When I was waiting to have my application approved, I received copies of TOPICS which I read cover to cover, over and over, because it had articles on almost everything I was interested in finding out about BNA. Then I received a copy of Richardson's BNA Philately. If that book doesn't start more people to diversify on Canadian issues I'll be quite surprised.

Yes. Let us have more articles from past issues. Revive that feeling I had when I joined BNAPS. The fire is in need of stoking again, I think TOPICS should be one of the tools to fuel it.

John S. Kessel Snohomish, Washington

On accepting the Editor's position, one of my first requests was for a complete set of back issues. The idea was exactly what you and Mr. De Groot advocate—reprinting articles of value from early issues. I have mentioned this to several people and all have been enthusiastic. I would like to hear from any member who has a specific suggestion along these lines.

-Ed

#### WANTED CANADA

Wanted the following Canadian items in well-centred, mint (O.G.) condition:

CS 34b

CS 35b

CS75-iv

CS 197a-Die I

CS 125-C-horizontal lines across stamp (S.G. 220a)

CS 128 - Wet Printing in joint pair or strip

CS C3b - (With Guarantee).

COVERS:

CS E8 - used on commerical cover 1957 - Ottawa U.P.U. Congress

Postmark on cover

Write in first instance to

Dr. J. Frank

50 Cotswold Drive, Saxonwold Johannesburg, 2196, South Africa

## BRITISH EMPIRE and BNA

We carry one of the largest stocks including specialists material. Want lists accepted. Why not drop us a line.

## Peter Singer

P.O. Box 67548, Station "O" Vancouver, B.C., Canada V5W 3T9

Members: A.S.D.A., B.P.A., P.T.S., etc.

## CANADIAN COVERS

WANTED

Ontario towns, Squared Circles, Western, RPO's, Military, Flags, cards, rates, etc. (also better cancels on stamp). Individual pieces, accumulations, collections and larger lots wanted. Have same to offer.

SQUARED CIRCLE EXCHANGE AND
CORRESPONDENCE INVITED

#### GRAHAM J. NOBLE

P.O. BOX 80

KINGSTON, ONTARIO

BNAPS - CPSGB - RPSC - APS - PHSC

SPECIALIZED CANADA
With strength in Canadian Cancels

GREENWOOD STAMP CO.

TEL. 1-613/257-5453

216 MAILEY DR.

CARLETON PLACE, ONT. K7C 3X9

# PATUR TYPE CARES

COVERS

AND

#### STAMPS

Free Price List

CANADA AND PROVINCES

J. C. MICHAUD

P.O. BOX 5176 - ARMDALE, N.S. B3L 4M7
Satisfaction Guaranteed

#### MINT CANADA PRE-WAR

Specializing in ADMIRALS and 19th CENTURY COVERS

LESLIE GRAY

2250 CHANCERY LANE OAKVILLE ONTARIO L6J 6A3

BNAPS

CSDA

RPSC

#### I'LL TRADE

Your name for a copy of my latest auction catalogue

featuring Canada, Commonwealth and Foreign

#### JOHN SHEFFIELD

Box 3171, Stn. A LONDON, ONT. CANADA N6A 4J4

## CANADA POST OFFICE DOMESTIC RATES AND POSTMARKS

by Charles P. de Volpi

MISSENT LETTERS

ARTICLE XI of Instructions to Post Masters -

When letters arrive at your office, MISSENT by accident, as happens, you will mark upon them on the face -- "MIS-SENT TO" (here insert the name of your office) and you will mail



Fig. 1-Dated Three Rivers, February 17, 1797, but Post Master Samuel Sills has noted on back "Rec'd into my office 31 March, 1797". Sent in error to Montreal and there marked "MISSENT TO MONTREAL & FORW'D, April 3".

them on the first post to the office where they originally should have been sent. The Column of "Forwarded Postage" in the book of mails sent is intended to enable you to take credit for the postage on MISSENT letters - for as you must in the first instance charge yourself with the postage on those letters, you are, of course, entitled to take credit for the same, when you transmit the letters to another post office.

#### ARTICLE XII

As a general rule, it should be understood that a letter is not liable to additional postage for being sent by one office through another office, and there remailed, except the distance from the office where it was originally mailed to its ultimate destination shall warrant it; neither if sent out of its proper route by the mistake of a postmaster, is a letter to be rated with additional postage for the distance it may have unnecessarily travelled; but when the person addressed has changed his residence and the letter in consequence is redirected, it is liable to an entire new change of postage from the place where it is redirected to its ultimate destination, over and above the original rate.



Fig. 2-From Amherstburgh U.C. to Sandwich U.C., January 26, 1828 - MISSENT to Raleigh U.C.

-"Free" addressed to Post Master.

Section 299 of the Post Office Act of 1867 added a stipulation to those in force, -

A Postmaster should also notify his Inspector of the error omitted, and state the post office, or Railway clerk at fault.



Fig. 3-From Lachute L.C., November 2, 1858 to Toronto - MISSENT TO Chester L.C.



Fig. 4-From Ottawa, January 2, 1866 to Milton U.C.-MISSENT-TO Quebec



Fig. 5-From Victoria B.C., February 22, 1877-To Clinton, Ont. MISSENT-TO New Westminster, B.C.

## SUPPORT TOPICS' ADVERTISERS



#### 1981 CANADA SPECIALIZED

postage stamp catalogue

result prices of British North America (550)

### THE 1981 CANADA SPECIALIZED

## NOW AVAILABLE!

A Completely Revised Edition With Thousands Of Price Changes Giving You Up To Date Market Values.

#### SIX NEW LISTINGS:

- . Bishop Marks of Quebec
- Ship-Letter Postmarks
- Crown Circle Postmarks
- Steam-Boat Letter Postmarks
- The Pence Issues of the Province of Canada (with and without Specimen overprints)
- The Scadta Consular Airmails of Canada

#### PLUS THE MANY OTHER REGULAR LISTINGS

- Mint and Used Singles
- Mint and Used Blocks
- · First Day Covers
- Booklet Panes incl. Varieties
- Complete Booklets
- · Plate Blocks in all Plates and Postions
- · Semi-Official Airmails
- Experimental Coils
- · Imperforate Pairs and Blocks
- Part-Perforate Pairs and Blocks

Available from your local stamp dealer or from The Charlton Press.



- Paper and Perforation Varieties
- Major Varieties
- Major and Minor Re-entries
- Coils Singles, Pairs, Line-Pairs and Paste-ups
- 1967 Centennial Issue
- Detailed Listings of the Provinces

AND MUCH MORE

The Charlton Press

299 Queen Street West, Toronto, Ontario, M5V 1Z9 598-2261

per book plus 50¢ per copy for postage ar	
Enclosed is my payment of \$ My	Account No. is
Charge my Visa Account	Expiry Date
Charge my Master Charge Account	Signature
NAMEADDRESS	
CITY	
Prov./StatePostal	//Zip





## Revenue Study Group

Editor - Wilmer Rockett



Figure 1

#### CUSTOM DUTY STAMPS by D. A. Cooper

The Current Custom Duty Stamps were printed in sheets of 100 and issued in 1935 by the British American Bank Note Co. for the prepayment of Customs Duties on Advertising matter arriving in Canada via mail. This company also produced the postage stamps for 1930-4.

A visual examination of the stamps shows they were line perfed eleven and printed in the following colours:  $1\phi$ -green;  $2\phi$ -orange vermillion;  $5\phi$ -brown;  $10\phi$ -blue.

As these were first issued in 1935 and there seems to be no recent record of any extra printings, and their last date of usage is still in the future, this issue may be the longest run of unchanged stamps, either postage or revenues. The first stamps used for this purpose were issued in 1912 (figure 1) and were in English only. The center is a crown in a diamond. These stamps were in use until 1935 when the present stamps were first issued (figure 2). It may be noted that Canadian stamps have never been demonetized and therefore the first issue is still usable.

All stamps appear to be engraved and recess printed. They were printed without inscriptions. There were three printings of the earlier issue—the first with a width of 31 mm and colours of  $1 \not\in$  green,  $2 \not\in$  carmine,  $5 \not\in$  brown and  $10 \not\in$  blue; the second resembled the first but for two colour changes,  $1 \not\in$  yellow green and  $2 \not\in$  dull red; the third, printed in 1922, maintained the latter colours but were 32-32.5 mm wide. All were perforated 12 and printed by the



Figure 2

same company as the 1935 series. It is not known if the plates still exist.

The use of these stamps in the past twenty years has dropped off greatly. The stamps are to be affixed to the back of the envelope or parcel, as Postal Regulations allow only postage stamps on the face. When the envelope arrives at the Postal Sorting Station, a Customs Officer will verify that sufficent Customs Duty stamps have been affixed in accordance with the scale in D49-2. The stamps are to be cancelled by means of a Customs Duty stamp.

The rate of duty applicable from the USA and other MOST FAVOURED NATIONS is 2¢ for the first ounce, through various rates up to 8.75¢ per pound, but not less than 24.4 P.C. under proposed tariff item 17800-1 and 17800-2.

For instance, the minimum rate from the U.S. to Canada at the time of writing is 15¢ postage. You can add a 2¢ Customs Duty stamp on the reverse and send it to Canada duty prepaid. If forwarded to Canada in bulk, duty paid, then remailed, the postage would be 17¢ for first class and 15¢ for second class postage.

I sincerely doubt that more than 2% of present Customs Officers, Brokers and users of Customs and Postage services have seen these stamps used properly.

If you have any interest in the various issues of Canadian Revenues you should join the Canadian Revenue Group of BNAPS. All BNAPS members are eligible. We issue 10 Newsletters each year. Write to:

W. Rockett, 2030 Overlook Ave. Willow Grove, Pa. U.S.A. 19090

## "A PERFORATED INSIGNIA CODING SYSTEM" ©

#### by Gary Tomasson & Jon Johnson

#### INTRODUCTION

With the discovery of a large quantity of fake five hole 'OH/MS' perfins in circulation or on the market, the authors found it necessary to develop some means of distinguishing the original five dies of the perforating machine from all the different fakes. It is the authors' intention to explain the development of their coding system, why it works and how it can be used for other perforated insignia if the need arises.

#### PERFORATING MACHINES

The majority of collectors are aware of the philatelic field of perfins (taken from the words perforated insignia), but a great many are not aware that the term 'perfin' refers to the holes in the stamp and not to the stamp itself. These perforated insignia, formed by a series of holes, are produced by metal pins cutting the stamp as the pins are pushed into matching metal holes which act to guide the pins. This, of course, is exactly how a paper punch works. The set of pins and holes which make up one complete design is called a die.

In Canada, under the regulations of the Post Office, perforating machines have either one, four, five or ten dies. The most common machine in use was the Cummins Perforator Company Model 52, a five die perforating machine; followed by the Cummins Model 53, a ten die machine. Both of these models of perforators were manufactured in the United States.



(1) The Cummins Perforator Company Model 52 perforator was the most popular machine in Canada. The Federal Department of Finance used this type of machine to perforate their five hole 'OH/MS' insignia.



(2) The Post Office purchased a Cummins Model 53 perforating machine to perforate stamps for use by the Federal Government. This ten die model machine is still used today by the Canadian National Railway.

The development of a coding system has been greatly assisted by the fact that, regardless of whether a perforating machine has four or five or ten dies, no two dies are exactly the same. This becomes apparent when one learns how a perforating machine is built. A multiple die perforating machine starts from a template which has the required insignia drilled through it. The template is placed on top of two metal bars that have been fastener together. Using the template as a guide, holes are drilled through the two metal bars, thus forming one die. The template is then moved about one inch away from the first die, and the holes are drilled again, creating a second die. This

process is repeated until the required number of dies are completed. Metal pins are then placed into one of the bars and both bars are welded into the perforating machine.

This is a very simplified overview of the manufacture of a perforating machine, but the reader can imagine that it would be impossible to drill all the holes in each die in exactly the same position as in any previous die. How close are the dies? A few perforating machines' dies can be identified by the naked eye, but this is not the case with the dies of the five hole 'OH/MS' Cummins Model 52 machine. Some differences can be noticed between the dies with a ten power magnifying glass, but it is not until the dies are magnified twenty-five times that one can distinctly start to measure the variances between the original five dies.

#### DEVELOPING A CODING SYSTEM

The authors had no great desire to sit and measure holes to a hundredth of a millimeter. However, the large number of fake five hole 'OH/MS' perfins on the market forced them to measure the original five dies of the five hole 'OH/MS', and all the different fakes that could be found. Because of the large numbers of dies involved, an identification code became necessary.




(3) The original five dies of the five hole 'OH/MS' as produced by the Cummins Model 52 perforator. It should be noted that the master is on the lefthand side when the face of the stamp is up. When the face of the stamp is down the master die is on the righthand side.

In the search for an adequate coding system for the perfin dies, and fakes, the authors created many different identification systems. With benefit of hindsight, all were either too large, too small or generally totally ridiculous for the situation. Two main points did however become apparent, the first being that one of the 'OH/MS' five hole dies would have to be designated as a master against which all other dies could be measured. The second point was that all the holes in the dies would have to be individually numbered.

The identification for each hole is in two parts. The first part is the letter that the hole is in, and the second part is a sequential number. This was found to be much more informative than assigning only numbers to each hole consecutively. The problem of a master die was solved by arbitrarily naming the first die on the lefthand side of the machine. This leads to the problem of identifying a perfin made by the master die.

If the reader can find two se-tenant copies of the five hole 'OH/MS' perfin, one which the perfin on the right (looking at the face of the stamps) has a missing hole at S9, then there is a good chance that the perfin on the left is Die I (master) and the one on the right is Die II, of the original perforating maching. A word of cantion—use of the 1937 King George VI issue stamps when looking for this master die provides a better percentage chance that the dies will be from genuine perfins.

When comparing a die with the master, one step remains. This is the orientation of the two dies. To solve this problem, the authors established what they have called 'key holes'. Their key holes (H7 and O1 on the five hole 'OH/MS' die) are used to orient the die being examined to the master so that differences between the two can be measured. This is done with both stamps face down, by placing H7 of both perfins exactly together and then superimposing holes O1. If the hole O1 of the perfin being checked does not match up with the master, then the error is located at either ninety of two hundred and seventy degrees with respect to the master. At this point we are ready to measure the error and calculate the code number.



(4) The holes are numbered first with the letter of the hole and then a sequential number. The sequential number starts at the top lefthand corner, or at the top of a circle and goes around clockwise.

MS-H3-010	17 Die W113-28-03	147-03-58 Die П	MIZ-03-58 DIE II	0-0-0 Life T	
MB-H5-010	M13-58-03 D15 V	M7-03-58 DIE II	MIZ-03-58 DIE II	0-0-0 Bie I	
교 한 한 전 전 전 전 전 전 전 전 전 전 ( ( ( ( ( ( ( (	M Die WII3-28-03	M7-03-58 Die II	MIZ-DZ-S8 Die U	0-0-0 JIE I	

(5) To find the master die of the five hole 'OH/MS', one should look for two se-tenant perfins, with the lefthand (from the back) die having a missing hole at S9.


#### "KEY HOLE CODE"

The identification of the die varieties should be done on a worksheet so that a record can be kept of the readings. The easiest way to explain how and why this is done is to follow the example shown.

Hole	Size	Measur	ements
No.	(mm)	(mm)	(4)
H7	0.70	_ 70	_
01	0.71	0.02	90°
M5	0.71	0.18	135°
S8	0.69	0.16	270°
H1	0.70	0.16	80°
010	0.68	0.21	95°
M17	0.71	0.19	180°

Step 1:	Place H7	of	both	dies
	together.			

Step 2: Place O1 of both dies together. The error is placed at 90° or 270°. In this case the error is at 90° and measured as 0.02 mm. The hole size (maximum diameter) is measured at 0.71 mm.



(6) When measuring the dies, the information should be recorded. The authors have found this worksheet to be quite useful.

Step 3: H7 is checked to make sure that it has not moved. The hole diameter is measured as 0.70 mm.

Step 4: Study the holes in the 'H' and measure the largest error as 0.16 mm. at 80° for H1. The hole size is 0.70 mm.

Step 5: Study the holes in the 'O' and measure the largest error of 0.21 mm. at 95° for O10. The hole size is 0.68 mm.

Step 6: Measure the error at M5 as 0.18 mm. at 135°. The hole size is 0.71 mm. NOTE: M5 and S8 are constant holes which are measured on all dies so that some uniformity is obtained in the die variety information.

Step 7: The letter 'M' is studied for the largest error and it is found at hole M14 as 0.19 mm. at 180°. The hole size is measured at 0.71 mm.

Step 8: The other constant hole, S8, is measured with an error of 0.16 mm. at 270° and a hole size of 0.69 mm.

Step 9: The rest of the letter 'S' is studied and it is found that S8, already measured, has the largest error in this letter.

It should be noted that as the measurements are being made a constant check must be done on H7 and on O1 to assure that the two dies have not moved.

Once the measurements are completed the 'Key Hole Code' can be assigned. This is done by noting the size of the errors. In this example, the largest error was 0.21 mm. found at 010. Thus 010 becomes the first number of the code. The second largest error is 0.19 mm. at M14, so this becomes the second number.

The hole M5 has the third largest error, 0.18 mm., but it has been assumed by the authors that once a letter has been used in the code, it cannot be used again. This leaves 0.16 mm. as the third largest error but it is found at two holes, S8 and H1. Once again the authors made a rule, that if there are two numbers with the same size of error, the hole in the earliest letter (sequence O, H, M and S) is used. If the letters are the same the lowest number will be used. Therefore hole H1

becomes the third number. This gives a 'Key Hole Code' of O10-M14-H1.

Using this method, the 'Key Hole Codes' for the five dies of the genuine five hole 'OH/MS' perfin are: Die I (master), O-O-O; Die II, M12-O3-S8; Die III, M7-O3-S8; Die IV, M13-S8-O3; Die V, M8-H9-O10.


This coding method gives users the possibility of 27,900 to 39,375 different codes for the five hole 'OH/MS' perfin. In the examination of the dies the hole sizes are recorded but this is not a part of the code number.

#### OTHER PERFORATED INSIGNIA

Other perforated insignia have been studied from the point of view of using the 'Key Code Hole' system. The four hole 'OH/MS' has been numbered and the Key Holes of H6 and O1 have been used.

The key hole system has been used for other reasons besides identifing fakes. The system was used in confirming that the perforated insignia 'SL/ACo' used by Sun Life Assurance Company of Montreal and 'WT/&Co' used by William Tyrrell and Company of Toronto were each produced from a four die perforating machine.

When dealing with different perforated insignia it is important to follow some basic conventions, namely:



(7) The four hole 'OH/MS' that was used by the Federal Government has been numbered and the key holes of H6 and O1 have been assigned.

- a) When numbering the holes you start at the top left hand corner and number downward. If it is a circle then start at the highest point and number clockwise.
- b) The master die should be the first die on the lefthand side (and top if applicable).
- c) Use key holes that are well separated and if possible at the top of the insignia.
- d) When assigning the key hole code, try not to use holes from the same letter. If more than one hole has the same error use the hole with the earliest letter and the lowest number first.

#### CONCLUSION

The Key Hole Code system gives the philatelic specialist some means of measuring and proving the different dies of the perforating machine that can be found. Some collectors may question whether perfins or perforated insignia are philatelic. The answer, of course, is that they are philatelic. To be more specific, they are a part of the postal history of Canada mainly because the Post Office had regulations governing their use on postage stamps and the Post Office itself perforated stamps.

With more and more interest being taken in the field of perforated insignia, experienced collectors will have to be able to identify the good from the bad, as is the case in many branches of philately. It is hoped that the Key Hole Coding system will solve this problem for perforated insignia.

© Copyright 1981 by Canadian Perforated Insignia Limited

## AN EARLY 3¢ SMALL QUEEN COVER by George Arfken (3099)

On January 17, 1870 the cover illustrated was mailed at Goderich, Ontario. The relatively new Indian red Small Queen, paying the 3¢ domestic rate, was canceled and tied by the Goderich 2-ring 21 cancellation. Addressed to A. Hale Esq., Clinton, some 20 km distant, the cover arrived in Clinton the same day and was backstamped with a CLINTON U.C. JA 17 70 receiving mark.

This cover was once in the Vincent G. Greene collection, as evidenced by a neat Vincent G. Greene stamped on the rear—in green ink, of course. Later, as part of the William L. Simpson Small Queen Collection, it was auctioned by Stanley Gibbons, New York, on November 18, 1980. The description in the auction catalog included the sentence "The earliest known usage of the 3¢ Indian red." Since the first printing of the 3¢ Small Queens was the

Indian red, Gibbons' statement implies that this cover is the earliest known 3¢ Small Queen cover.

But is this really the earliest existing 3¢ Small Queen cover? January 17, 1870 was only five days after the 'consensus' date of issue, January 12. A lot of 3¢ covers could have been posted in five days. Clearly there is no way to prove that this "earliest known usage" is indeed the earliest. However, the claim could be disproved. What can be done is to challenge and/or plead with any collector having an earlier dated 3¢ Small Queen cover to arrange (with the Editor) to have it photographed and to share it in BNA Topics with his or her fellow collectors, and thus document the earlier date.

Allan Steinhart believes that he has sold a January 16, 1870 cover but does not recall when or to whom. How about it? If his recollection is correct, where is the cover?



#### NEW MILITARY CAMP POSTMARKS

#### by Fernand Bélanger (2940)

In 1908, Quebec City celebrated the Tercentenary of its founding. During these festivities people from England, the United States and from all over Canada came to attend. There were thousands of civilians but also a great number of soldiers who participated by assisting the police in maintaining order and also by joining in their marches and other related activities.

The celebration lasted from the 19th to the 30th of July. During this time the Post Office Department put into operation four temporary post offices meant to be used by both civilians and the soldiers. In Volume 1 of the Pritchard and Andrews proof books (page 14) there is a group of 4 strikes (fig. 1) proofed on 6 and 9 of July, 1908. The words Tercentenary Celebrations are written in manuscript in the center of the group.



1. Proof Book Specimens

To shed more light on these events, and to find out if any of the post offices had been used exclusively by the soldiers, I checked through the newspaper Le Soleil and recorded the pertinent information. I will treat each of the 4 places individually.

#### QUEBEC (CARRÉ DE SALABERRY)

There is only one mention of this place. It says . . . "There will be a complete city of tents for soldiers at the de Salaberry Square." It was noted that soldiers who were members of the 5th Company of the Commissary Service of the Canadian army, as well as 60 men from the first Ottawa contingent were present. These soldiers

left Quebec City at the end of celebrations. I believe these soldiers stayed at the de Salaberry Square due to their small number and to the small size of the site.

#### OUEBEC (PARC SAVARD)

"... In Parc Savard there will be 2 Divisions with a total of approximately 8,000 soldiers." The soldiers of the first division were from Western Ontario (Sarnia, London, Hamilton and Toronto) and they stayed in the western part of the camp. The second division included voluntarily enlisted men from the Royal Hussars of St. Jean, the 7th Hussars of Bury, the 11th Hussars of Richmond, the 6th Duke of Connaught, the 13th Scottish Dragoons and the 17th Regiment, all of whom camped in the eastern part.

The first division, the cavalry, was under the command of Colonel Turner, while Colonel Gordon of Kingston was the commandant of the second division, most of whom were part of the artillery.

#### **CAMP LEVIS**

"... the 3rd division, under the command of General Buchon, will stay at St. Joseph-de-Levis (Camp Levis). There will be 3 brigades, 2 from the province of Quebec and one from the Maritimes. There will be 3,000 men in the camp." This camp was on the other side of the St. Lawrence River. To provide transportation, the ferry company assigned the boat the "James" for the exclusive use of the soldiers.

#### QUEBEC (VILLE DES TENTES)


"The travellers will have all the best comfort in the City of Tents." The city was situated on the Plains of Abraham. This place was the best site from which to celebrate the Tercentenary, because the processions passed close to it and from there it was also possible to see all the ships anchored in front of Quebec City.

In light of the available information, I think we can say without any doubt that 3 of the 4 proof cancels were used at temporary Military camps, while the one for Quebec (Ville des Tentes) was used at a civilian camp. Illus-

20 / BNA TOPICS / SEPTEMBER-OCTOBER, 1981

trated is a postcard showing the Parc Savard cancel. Note that the postcard was sent to a soldier of the 11th Hussars and was inscribed "Military Camp". With this proof, I think these 3 temporary military camps should be added to the list of the other Canadian military camps.

I would appreciate hearing from other collectors who might have covers bearing the following cancels: Quebec (Carré de Salaberry), Camp Lévis (July 1908), and also Quebec (Ville des Tentes). Such additional information would confirm their use.



2. Postcard backstamped at Parc Savard camp

#### **AUCTION AGENT**

For over twenty-five years, Jim Hennok has been buying at major North American Auctions. His expertise is available to you at a suprisingly low rate. He is widely recognized as the most thorough and accurate "viewer" in Toronto. By employing him as an agent you can gain anonymity and prevent unsatisfactory purchases. Please phone or write to discuss your needs.

Jim A. Hennok
43 Adelaide Street East
Toronto, Ontario
M5C 1J4

Phone (416) 363-7757 (24 hours)

#### TOPICS WELCOMES

- Articles
- Columns
- Photographs
- Suggestions

Contact The Editor

#### COLLECTIONS

Disposing of collections to the best advantage can sometimes become a complex problem. I have the experience and ready access to the best markets for any type of collection. This includes the International British market as Canadian Agent for Robson Lowe Limited of London, England.

#### George Wegg

Box 68, Station Q, M4T 2L7 Toronto, Canada (416)489 - 4683

## WHEN PRINCE EDWARD ISLAND JOINED CONFEDERATION by Max Rosenthal

"When in July last Prince Edward Island became part of the Confederation, the Chief Inspector was despatched to the Island to enquire into the state of the Post Office establishment there, and to make such arrangements as might appear to be immediately necessary to bring it as closely as possible into harmony with the general postal system of the Dominion."

Thus did Postmaster-General D. A. Mac-Donald write in his 1874 annual report of the steps taken to integrate the island colony's postal system into the Canadian one, after it became Canada's seventh province in 1873.

Prince Edward Island had had its own stamps since 1861. In fact, just the year before joining Confederation, it had brought out a new set of a half-dozen values, to take care of a change from sterling to decimal currency. Since there was only a period of a year and a half of use for them, a fair number of remainders were left. They were demonetized, and all, including pence issues, were sold in 1874 for \$1,100, although their original face value was over \$90,000. There is no mention of this in the Postmaster-General's report!

He did report, though, that "It was found, from the Chief Inspector's report, that there were 180 Post Offices in operation on the Island, served by about 98 miles of mail route by land and water. The annual mileage of mail travel over these routes was 226,000.

"The Postal Revenue of Prince Edward Island was estimated at \$12,000 per annum, of which about one half was collected in the Charlottetown Post Office, and the expenditure for the maintenance of the postal service was about \$26,000, with a considerable addition to this amount of expenditure impending on the Island Railway approaching completion, and for engagements entered into for steam service, and also for improvements required in the organization and general system.

"All the Offices in Prince Edward Island have been reconstituted regular Post Offices. A large portion of the Offices in New Brunswick and Nova Scotia are what is termed Way Offices, only in part performing the functions of a Post Office."

The Island Railway referred to had its beginnings in a resolution in April 1871 by a Member of the P.E.I. Legislature, James C. Pope, that because the business of the island had greatly increased, it was found impossible, in the absence of stone for gravel, to keep the roads in good repair. He introduced a bill authorizing the government to construct a railway, extending from Cascumpec to Georgetown, touching at Summerside and Charlottetown, with branches to Souris and Tignish. Within two days of its introduction the bill received the sanction of the Assembly.

It was during this session that an Act was passed for the assimilation of its currency to that of the Dominion of Canada, which was the reason for the stamp issue of 1872.

#### P.E.I. POSTS IN 1874

In his annual report for 1875 the Post-master-General gave the number of post offices in the new Province as 179. This is one less than given for the time when it joined Confederation, but that may have simply been a rounding off of the number, since in the list of post offices closed during 1874 there are none from P.E.I. Obviously, there were no new ones established that year, because the island had already been well supplied with them during the colonial period.

Also reported for 1874 were the number of miles of mail routes, 38,087; the number of letters and postcards, 39,358,500; the number of newspapers, 29 million; and the number of parcels, 102,800. In July 1874 only three of P.E.I.'s post offices were important enough to sell money orders.

Under "ferriages" were listed one trip between Charlottetown and Georgetown, and four between Charlottetown and Hillsborough River. In "Memories Of Long Ago", published by the Irwin Company, Charlottetown, 1950, Benjamin Bremner wrote that until the completion of the Hillsborough Bridge he had "a faint recollection of when I was a child of crossing on a side-wheel paddle boat, the motive power of which came from a pair of horses going round

and round on a kind of treadmill. Following this antiquated ferry was the steamer 'Ino', and later the 'Ora' and, later still, the 'Hillsboro' and 'Elphin'. These boats left every half-hour from each side and, on market days, every 20 minutes.'

There were three routes where the mails were carried on steamships and sailing vessels: between Charlottetown and Crapaud there were one or two trips a week; between Charlottetown, Pictou, Nova Scotia and Shediac, New Brunswick three a week; from Georgetown to Pictou, "as required" at first, then once a week. R. R. Hodgson was the contractor most of the time.

### THE ESTABLISHMENT OF WINTER COMMUNICATIONS

In his book "Our Island Story", published by Irwin Co., Charlottetown, 1927, W. L. Cottton wrote, "Upwards of 200 years have elapsed since communication over the ice on the Straits of Northumberland, in winter, was begun. The first successful attempt to do so was made in the month of February in the year 1775. It was made at the instance of Governor Patterson, between Woods Island and Pictou Island. In the course of many subsequent winters, mails were transported to and from the mainland on this Eastern route under the auspices of a Mr. Smith. According to the reports published by the newspapers of the time. Mr. Smith crossed the ice of the Straits frequently, between Woods Island and Pictou, until the year 1827.

"During the year 1827 several trips over the ice between Cape Traverse and Cape Tormentine were made by a Mr. McRae. It was stated that he crossed the Strait on foot. As this route was shorter and less hazardous than that of the Wood Islands and Pictou route. Lieutenant-Governor Ready and others entrusted Mr. McRae with dispatches to the Imperial Government and other correspondence. drove from Charlottetown to Cape Traverse. There he awaited fine weather and favorable ice. Then, crossing the ice on foot, he proceeded to Amherst, delivered the dispatches and other letters entrusted to him to the mail couriers going to Halifax, obtained letters in Amherst and brought them back to Prince Edward Island. His success caused the postal officials to transfer the carriage of the mails to the Capes route. In

the course of the winter of the year 1828, and in subsequent winters, a man named Campbell, with a crew of men from the vicinity, crossed the Capes route with greater dispatch and regularity than had been attained on the Eastern route."

According to Lorne C. Callbeck, in "Sagas of the Strait", an article which appeared in the April 1959 Atlantic Advocate, "Out of these increasing numbers of crossings, a particular type of boat was evolving. Known as ice-boats, they were small and sturdy with iron-shod runners on either side of the keel. The ice-boats were about 17 feet long, four feet wide, and were shaped like a tough Norwegian skiff, with the bow slanting upwards for easy deflection of the ice. The boats were sheathed with tin to withstand the pounding and grinding of the ice, and were powered by sails or oars.

"The boats were equipped with long leather straps, attached by chains along each gunwale and fitted with a harness to place over the shoulders and around the waists of the crew. Passengers paid only two dollars for the trip if they assisted in hauling Her Majesty's mail. But some gentlemen passengers preferred to remain in the boat during the entire crossing, in which case they paid the full fare of five dollars. Actually, they too were often pressed into service during rough weather."

#### STEAMSHIP SERVICE

In the Dalhousie Review of July 1949 Frank MacKinnon carried on the story. "In 1840 the Assembly noted that the British government had let a contract to Samuel Cunard for a steamship service between Pictou, Miramichi and Quebec, and requested that the arrangement be changed to enable the boat to call at Charlottetown both ways. A reply indicated that Mr. Cunard had refused to do this, but that he would provide another boat if the local assembly would pay for it. The first step was taken in 1842 with the formation of the P.E.I. Navigation Company to commence operations across Northumberland Strait. The local government lent a hand by purchasing 100 shares in the company, provided the latter would run between Pictou, Charlottetown and Miramichi and call at Bedeque and Georgetown once a fortnight. The arrangement worked well for a time, but it was expensive, particularly during the severe months of winter navigation difficulties, and the company lost heavily. For the next 30 years the service was irregular and beset with problems of cost and government assistance."

Ice boats continued to cross the nine miles from Cape Traverse to Cape Tormentine during the winter, once a week until 1861, when semi-weekly trips were begun. Afterwards the mails went from Charlottetown three times a week, and three boats were available.

During the negotiations which led to the Island's entry into Confederation, opponents of the union objected that it would be unable to participate effectively in the federation because of its isolation. As a result, the agreement of 1873 included a clause that the federal government would be responsible for.

"Efficient Steam Service for the conveyance of mails and passengers, to be established and maintained between the Island and the mainland of the Dominion, winter and summer, thus placing the Island in continuous communication with the Intercolonial Railway and the railway system of the Dominion."

As MacKinnon notes, "Trouble began almost immediately, and for 15 years the Dominion government did almost nothing about it." The Postmaster-General's Report of 1875 lists payment to Muttart and Irving for carrying the mail between Cape Tormentine and Cape Traverse "by boat and vehicle", with the footnote "The mails are conveyed in an ice-boat".

The only service thus continued to be by irregular crossings of private vessels in summer and ice-boats in winter. In 1875 and 1876 the Federal government provided an old wooden steamer, the ALBERT, which proved unsuitable, and from then to 1886 the NORTHERN LIGHT, which was not built for heavy work, and was often laid up.

The ice boats were used for nearly a century after their beginnings, and toward the end of their service as many as 12 of them were in use to carry the mails and passengers. In his Atlantic Advocate article, Callback mentions, "In mid-winter it was necessary to supplement the steamer service with the old ice-boat service operated by the hardy breed of men from Cape Traverse. And hardy they were, too. Captain Lewis Muttart made his last trip in 1897 at the age of 83.

"In 1917, the first car ferry ice-breaker, the PRINCE EDWARD ISLAND, began duty, and the days of the heroic couriers faded away into history."

#### ADVERTISING RATES Effective with Sept.-Oct. 1981 Issue one-time six consecutive insertion insertions Outside Back Cover . . . 600.00 Inside Covers (front or back) . 500.00 75.00 375.00 Full page . . . . . . . 50.00 250.00 Half page . . . . 30.00 Quarter page. . . . 150.00 20.00 100.00 25% Extra - Photos and reverses (white on black) - extra, at cost - Tear sheets furnished only on request CLASSIFIED ADS (Members Only) - Per insertion - 25 words for \$3.00; 10¢ per extra word - Discount of 25% for 4 or more consecutive insertions of the same ad Full payment MUST accompany ad copy ISSUE: Jan-Feb Mar-Apr May-June July-Aug Sept-Oct Nov-Dec Copy Deadline: Nov.15 Jan.15 Mar. 15 May 15 July 15 Sept.15 Mailing Feb. 1 Apr. 1 June 1 Oct. 1 Dec. 1 Date Aug. 1 Send all copy to: The Advertising Manager, BNA TOPICS P.O. Box 1082, Oakville, Ontario, Canada L6J 5E9

Plan now to visit the stamp exhibition and bourse that put Canada on the world's philatelic map, and still sets the pace.

The most outstanding philatelic event of the fall season in Canada

STAM Marketplace

October 9, 10, 11, 1981

and

STAMPEX canada

Chapter 114 of the Royal Philatelic Society of Canada

June 11, 12, 13, 1982


Both events take place at The Sheraton Centre in Toronto and feature:

- Exhibitions (National Class and Class of Honour)
- Outstanding International Bourse
- Seminars
- Many more attractions

Further information can be obtained against SASE from:

Stampex Canada Stamp Exhibitions Canada, Inc. 565 Alness Street, Downsview, Ontario, Canada, M3J 2T8 Stamp Marketplace Philatelic Exhibition Consultants, Ltd., 565 Alness Street, Downsview, Ontario, Canada, M31 2T8

## PATRIOTIC POSTCARD SERIES by W. L. Gutzman



CREST AND VIEW FRAMED BY MAPLE LEAVES - WBR 9

This was another early series, with usage as early as November 5, 1904. A black and white view is framed by green and red, or green and gold, maple leaves in various shades, with the Canada Coat-of-Arms at left. The red, white and blue Union Jack is draped along the right side and base of the view.

Publishers were Warwick Bros. and Rutter, Limited, Toronto. The publisher's name generally appears either on the face of the card or on the address side. In a few cases, the distributor's name appears instead, on the face.

The backs of these cards show great variation in both design and colour, and no attempt is made to classify them. The early ones were undivided. In late 1905 they became divided, although some of the former show usage in 1906. The words "Canadian Souvenir Post Card" appeared in all cases, sometimes in red, sometimes in green and often in blue in the standard intricate WBR design.

- 139 Sandwich St. West, Windsor, Ont. (also 3080)
- 140 Ferry Landing, Windsor, Ont.
- 141 Victoria Avenue, Windsor, Ont.

- 144 Armouries, Windsor, Ont.
- 145 Bathing House, Stanley Island, Cornwall, Ont.
- 148 Mountain near Cranbrook, B.C.
- 166 A Summer Afternoon At Lorne Park.
- 191 Victoria Park, Truro, N.S.
- 192 I.C.R. Station & Tracks, Truro, N.S.
- 193 Academy, Truro, N.S.
- 199 Court House, Rossland, B.C.
- 207 Across the Bay from Penetanguishene, Ontario
- 211 Canoeing on the Severn, Orillia, Ont.
- 217 Road to Piper's Dam, Goderich, Ont.
- 222 Cariboo Freight Wagons Leaving Ashcroft, B.C.
- 223 Empress Leaving for China and Japan.
- 229 On the Inlet, Vancouver, B.C.
- 252 Welland House, St. Catharines, Ont.
- 253 Main Street West, Kamloops, B.C.
- 282 Harbor View, Owen Sound, Ont.
- 283 King's Royal Hotel, Owen Sound, Ont.
- 284 Collieries, Lethbridge, N.W.T.
- 286 Government House, Ottawa, Ont.
- 317 Yarmouth, N.S.
- 327 Royal Victoria Hospital, Montreal

Sculler of the World 866 Fort Cumberland near Amherst, N.S. 440 886 Liverpool, N.S. by Moonlight. Chapel-Convent Sisters C.N.D., 475 Macdonald Park, Kingston Richmond, Que. 497 Thousand Islands, near Gananoque, Ont. 932 Berlin and Waterloo Hospital. 498 936 Thousand Islands, near Brockville, Ont. St. Louis Gate, Quebec. 937 528 McGill University, Montreal, Que. Market Building, Charlottetown, P.E.I. 531 Columbia River, Revelstoke, B C. 962 Thousand Islands near Brockville, Ont. 980 535 Kingston Harbour. Yonge Street Wharf, Toronto 992 536 St. Louis Square, Montreal, Que. Waterfront Annapolis Royal, N.S. Bird's eye view of Dalhousie, N.B. 562 3018 Annapolis Royal, N.S. from Laquille. 566 St. Mary's Cathedral, Kingston, Ont. 3025 Pulp Mill No. 2 Sault Ste Marie Ont. Winnipeg Beach, Lake Winnipeg, Man. 567 3039(W) Digging Out Snow Plow, N.S. 570 3044 Point Prim Light, Digby, N.S. Woodstock College. 574 Drill Hall, Brantford, Ont. - also 3045 View From The Hill, Digby, N.S. Armouries, Brantford. 3051 Waiting For The Opening of Navigation, 576 Bankers Regatta, Halifax, N.S. Sault Ste. Marie. 593 Grand River, Brantford, Canada 3062 Irish Guard Band. Grand River, Brantford, Ont. 3063 The Armouries, Windsor, Ont. 594 3080 Sandwich Street West, Windsor, Canada

814

852

863

Type 5).

"The Quinte" Belleville, Ont.

3151 St. James Church & Presbytery,

3173 General Hospital, Brockville, Ont.

3494 Main Street, Winchester, Ont.

3266 Bird's Eye-View of Wellington, Ont.

Eganville, Ont.

Public School, Listowel. (also 852,

St. Ninian's Cathedral, Antigonish, N.S.

374

394

395

416

604

611

633

649

671

813

Queen's University, Kingston, Ont.

Lou. F. Scholes Amateur Champion

Public Gardens, Halifax, N.S.

Victoria Hospital, London, Ont.

Grand Trunk Depot, Barrie, Ont. Pretty River, Collingwood, Ont.

Sturgeon Point, near Lindsay, Ont.

Macdonald Institute and Hall,

Kiltie's Band, Belleville, Ont.

View in Guelph, Ont.

Guelph, Ont.

## THE NEW SOUARED CIRCLE HANDBOOK IS HERE!

DELIVERY: IMMEDIATE

\$40.00 per copy

Over 450 Pages Containing Everything You Ever Wanted To Know About Squared Circles

Discounts Available to Recognised Dealers - Minimum Order 10 Copies

#### BNAPS BOOK DEPARTMENT

P.O. Box 143 St. Vital Post Office Winnipeg, Manitoba, Canada R2M 4A5





#### ROBERT LAIRD STAMPS LIMITED

SUITE 310-20 VICTORIA ST., TORONTO, CANADA M5C 2N8 (416) 362-4323

## THE CENTENNIAL DEFINITIVES STUDY GROUP

## BOOKLETS OF THE CENTENNIAL ISSUE

### by Douglas Irwin

#### PART 4

CS Bk 69, 25¢ booklet containing one pane of  $3 \times 1 + 1 \times 6 + 2 \times 8$ ¢

This booklet is, without a doubt, the most complex booklet ever issued by the Canada Post Office. There are well over 100 different booklets which can be collected. They are printed on basically three different UV grades of paper - non fluorescent (plain), low fluorescent (white) and a medium fluorescent paper (called hibrite in the Canada Specialized catalogue, but in no way as intense as the hibrite sheet stamps of the Centennial issue).

There are two types of Ottawa tagging in these booklets. The initial tagged panes were printed with OP4 migrating phosphor, while the later printings (1973) had the OP2 non-migrating phosphor. The OP4 migrating phosphor tagged panes were always sealed with a black or grey gum strip, while the OP2 non-migrating phosphor booklets had a clear sealing strip. The OP2 tagging bars can be found ending on the selvedge above the pane or running completely through the selvedge, depending on the location of the pane on the printing cylinder.

#### NON FLUORESCENT (PLAIN) PAPER BOOKLETS

The booklet panes on plain paper appear only in the 10 different brown covers. They are OP2 Ottawa tagged, with the tagging bars either ending on the selvedge above the pane or running completely through it. The booklets are sealed with a clear gum line and counting marks are found on the "1910 vehicle" booklet.

The plain paper panes also appear untagged in the 10 different brown covers, with a grey sealing strip and counting marks occurring on the "1910 vehicle" booklet. This variety is unlisted in catalogues.

#### LOW FLUORESCENT (WHITE) PAPER BOOKLETS

Booklet panes on low fluorescent paper appear in the two different covers in black

("Free dispenser..." and "Pre-stamped...") and are sealed with a black gum line. Counting marks can be found on either cover. The low fluorescent panes also appear in the 10 different brown covers, with a grey sealing strip and with counting marks occurring on either the "1910 vehicle" booklet or the "motorcycle" booklet as shown in figure 1. The counting mark on the "1910 vehicle" is generally found near the top of the cover on the fold, while on the "motorcycle" booklet the counting mark is found near the bottom of the cover on the fold.



1. Counting marks on "motorcycle" and "1910 vehicle" booklets

The low fluorescent panes come Ottawa tagged with OP4 migrating phosphor bars which go completely through the selvedge above the pane. These tagged panes can be found in the "Free dispenser..." and "Pre-stamped..." black covers with a black sealing strip. Counting marks appear to be found only on the "Pre-stamped..." cover. We would appreciate hearing from anyone who has a counting mark on the "Free dispenser..." cover in this tagged booklet.

The low fluorescent panes also come Ottawa tagged with OP2 non-migrating phosphor, with phosphor bars either ending on the selvedge or running completely through it. This paper variety set is unlisted in catalogues. These tagged panes are found in the 10 different

brown covers, and seem to be the rarest set of all the 25¢ sets in brown. The degree of paper fluorescence is slightly lower than the corresponding untagged panes. The booklets have a clear sealing strip and the counting mark seems to only occur on the "1910 vehicle" booklet.

#### MEDIUM FLUORESCENT PAPER BOOKLETS

The untagged medium fluorescent paper panes appear in the "Free dispenser..." and "Pre-stamped..." black covers with black sealing strips, with counting marks on the "Pre-stamped..." covers. The medium fluorescent untagged panes also occur in the 10 different brown covers with grey sealing strips and counting marks on the "1910 vehicle" booklet or the "motorcycle" booklet (figure 1), and in the 10 different brown covers with a clear sealing strip and counting marks on the "1910 vehicle" booklet.

The OP4 migrating phosphor tagged panes appear in the "Free dispenser..." and "Pre-stamped..." black covers with black sealing strips and counting marks on the "Pre-stamped..." cover. These panes also occur in the 10 different brown covers with grey sealing strips and the counting mark on the "1910 vehicle" booklet cover. The OP4 tagging bars run completely through the selvedge.

The medium fluorescent panes also come Ottawa tagged with OP2 non-migrating phosphor, with the tagging bars either ending on the selvedge above the pane or running completely through it. The booklets have a clear sealing strip and the counting marks seem to occur only on the "1910 vehicle" booklet.

#### VARIETIES

A very scarce variety occured in the 25¢ wicket booklets (CS Bk 69b) in which the back cover of one booklet was glued to the front cover of another booklet. On the front cover of the top booklet is stamped in black ink "2 BOOKLETS OF" (figure 2). Research was being conducted on new 50¢ vending machines, and booklets were made up in this manner by the manufacturer. They were dispensed through three vending machines in Toronto for a very short period of time in early 1972. The Post Office seems to be confused as to how many of these booklets were actually prepared. In the Philatelic Bulletin(1) the Post Office stated that 3200 sets of booklets were prepared. However,

in a personal letter from the Post Office concerning these booklets, they state that between five and six hundred sets were made up. Perhaps further study will clear up this discepancy. The example shown in figure 2 has a counting mark copy of CS Bk 69b (with back cover inscription reading "Pre-stamped envelopes" glued to the front cover of a copy of CS Bk 69b (with back cover inscription reading "Free dispenser . . .". The two booklets have black sealing strips and the stamps are on medium fluorescent paper. We have also seen examples where the "Free Dispenser . . ." booklet is on top and the "Prestamped . . ." booklet is on the bottom.



2. Scarce "2 Booklets Of" variety

There are a large number of varieties occuring in the 25¢ booklets which result from improper inking of the printing plates. These include missing or broken frame lines, partially missing numbers, and missing portions of the design(2). These varieties arising from poor inking of the printing plate are most common in the 69cii booklets (medium fluorescent paper, 10 designs in brown, OP2 Ottawa tagged and clear sealing strips). Figure 3 shows an example of one of these booklets where the 8¢ Queen (R3/1) is missing an eye, while in figure 4 the 6¢ black stamp appears as a poorly printed image (R2/1) with substantial portions of the design missing. In the 69cii booklets, the top row of 1¢ stamps appears as poorly printed



3. "Missing Eye", due to poor inking



4. Portions of design missing

images (due to improper inking of the printing plate) while the 1¢ stamp (R2/2) appears as a properly printed stamp. Although examples of poor inking are most prevalent on the 69cii booklets, numerous examples can be found on virtually all the different types of 25¢ booklets.

Some major horizontal shifts in the central vertical perforations can be found in the  $25 \, \phi$  booklets (this series of articles considers a major shift to occur when the perforations run through the printed portion of the stamp). The  $25 \, \phi$  wicket booklets (CS Bk 69b) have been found with the vertical perforations shifted to the left into the design of the stamp. The stamps are untagged on medium fluorescent paper with a black sealing strip.

The 25¢ booklets in sets of 10 different cover designs (CS Bk 69cii) can be found with the vertical perforations shifted to the right. The shift is into the design of the stamp but the extent of the shift varies. The booklets have a clear sealing strip and the stamps are printed on medium fluorescent paper and are Ottawa tag-



5. Perforation shift variety

ged. This variety is illustrated in figure 5.

In some instances, an abnormally large space or an abnormally small space between horizonal perforations (the perforations are so close that in some cases they are doubled) can be found along the right or left edge of the panes. These varieties probably result from improper alignment of the perforating drum between successive sweeps during the manufacturing of the booklets.

A constant plate variety can be found in the 10 designs in brown booklets. It takes the form of an ink spot in the sky above the mountains on the 1¢ stamp (R2/2) and has previously been referred to as "The airplane in the sky"(3). This variety seems to occur on 69i, 69bi, 69cii and 69d, among any of the ten individual brown covers. We have not seen this variety occuring in the 25¢ black wicket booklets. This would indicate that the flaw occurred on the printing plate sometime after the 25¢ wicket booklets had been printed (and while the 25¢ brown sets were being printed).

One of the most outstanding varieties we have seen results from a pane of Bk 69cii being attached upside down onto the cover. In normal booklets, the pane is attached via selvedge to the inside of the front cover and the face of the

pane is seen when the cover is opened, along with a "Free dispenser..." or "Pre-stamped..." inscription in grey on the inside of the front cover. But in the variety, the pane selvedge is attached to the back cover and upside down, so that when the front cover is opened, the gum side of the pane is seen. When the booklet is opened from the back, the front of the pane is seen (covering the grey inscription on the front cover). The inside of the back cover shows an offset of the pane of stamps indicating that the pane was indeed attached improperly during the manufacturing. Figure 6 shows a normal booklet and the variety.

We have also seen offsets occurring in these 25¢ booklets (particularly in 69cii) with as much as CANADA and the value being offset onto the gum side of the pane.

We would be interested in hearing about any further Centennial booklet varieties not discussed in this series of articles. Please contact us at: Centennial Definitives Study Group, 2250 Lawrence Ave. East, # 406, Scarborough, Ontario, M1P 2P9.

#### REFERENCES:

- Canada Post Office Philatelic Bulletin, volume 1, number 3.
- Ken W. Pugh, Canada The 1967-73 Definitive Issue, page 61.
- 3. Ken W. Pugh, ibid, page 61.



6. Offset at bottom of pane

#### TABLE I

Summary of the paper varieties of the 25¢ black wicket booklets (with back cover inscriptions) "Free dispenser..." or "Pre-stamped...")

OUNTING MARK
Free dispenser
Pre-stamped
Pre-stamped
Pre-stamped
Pre-stamped
E

TABLE II

Summary of the paper varieties of the  $25\phi$  sets (ten different designs in brown)

PAPER	SEALING STRIP	TAGGING	COUNTING MARK
non fluorescent	black	none	1910 vehicle
non fluorescent	clear	OP2 ending on selvedge	1910 vehicle
non fluorescent	clear	OP2 completely tagged selvedge	1910 vehicle
low fluorescent	black	none	motorcyle or 1910 vehicle
low fluorescent	black	OP4 completely tagged selvedge	1910 vehicle
low fluorescent	clear	OP2 ending on selvedge	1910 vehicle
low fluorescent	clear	OP2 completely tagged selvedge	1910 vehicle
medium fluorescent	black	none	motorcycle or 1910 vehicle
medium fluorescent	clear	none	1910 vehicle
medium fluorescent	black	OP4 completely tagged selvedge	1910 vehicle
medium fluorescent	clear	OP2 ending on selvedge	1910 vehicle
medium fluorescent	clear	OP2 completely tagged selvedge	1910 vehicle

#### **AUCTION BUYERS**

Having your personal representative on the floor is often a distinct advantage. I am an experienced agent, and available.

George Wegg

Box 68, Station Q Toronto, Canada M4T 2L7 (416) 489-4683

#### QUALITY BRITISH COMMONWEALTH

We will quote from your want list. Most better items are available

Prompt and personal service

**B&J STAMP CO., INC.** 

703 Market Street, Suite 303 San Francisco, CA. 94103



## **HARMERS**

INTERNATIONAL

## A NEW SEASON A NEW LOOK.

Beginning with the 1981-82 Season, the four Houses of Harmers International, in London, New York, San Francisco, and Sydney, will consolidate their numerous Specialized and General Auctions so that:

#### EVERY HARMER SALE WILL BE OF MAJOR IMPORTANCE

Both New York and London will schedule eight or nine sales, with San Francisco and Sydney each conducting an additional three or four auctions.

#### VENDORS AND BUYERS GAIN

For the Vendor: Stamps included in major, well-publicized auctions. Greater interest generated than for smaller auctions, substantially increasing the number of bidders.

> As in the past, separate catalogues issued for important specialized collections.

For the Buver:

Larger and more important auctions with a wider selection of material.

Major sales worthy of personal attendance rather than mail bids.

Harmers International cordially invite you to JOIN THEM IN THE NEW SEASON'

For complete details on the unique and comprehensive services available to both buyer and vendor contact the Harmer House most convenient to you. A free "Philatelic Selling," brochure, and/or application form may be catalogue obtained from the addresses below.

#### HARMERS INTERNATIONAL

London: New York: San Francisco: Sydney:

41 New Bond Street, London, WIA 4 EH, England 6 West 48th Street, New York, NY 10036 49 Geary Street, San Francisco, CA 94102

Philas House, 17-19 Brisbane Street, Sydney, N.S.W. 2010, Australia Phone: 264-8685

Phone: 01-629 0218 Phone: (212) 757-4460 Phone: (415) 391-8244

## THE FLAG CANCEL STUDY GROUP TYPE 3 MONTREAL by Larry R. Paige

The Type 3 flag cancel was a product of the first experimental Bickerdike cancelling machine to be put into service at the Montreal Post Office. The new Bickerdike machine was possibly installed during late November 1896. The earliest use reported is 2 December 1896.

Use of Type 3 on the Bickerdike machine seems to have been very sporadic. The reason for this is the subject of much speculation. The only dates I have actually seen are the early date of 2 December 1896, the 30 December 1896 example in my own collection, as well as the late date of 3 January 1897 in my collection. I have also seen a xerox copy owned by a California collector. One reason I think that the Type 3 is so scarce is that possibly, the Bickerdike being a new machine, postal employees

may have been a little shy of the introduction of new equipment. This is quite a normal thing even today. I have over the years seen only 5 examples of the Type 3 flag cancel, and would welcome reports from collectors owning this very scarce cancel.

The new Bickerdike machine appears to be almost identical to the Imperial machine. Though the Imperial cancelling machines were a tremendous advance over handstamping, they were very slow. The Bickerdike appeared to be much quieter and could be operated with greater speed and efficiency.

The Type 3 is very much different from the Type 7 used at Montreal. The letters in CANADA are larger than in the Type 7, measuring 3 mm or less. It is possible that the



1. Type 3 Montreal Flag Cancel



2. Latest known use of Type 3 Montreal. Note missing part of cancel at upper right

Type 3 may be hidden in collections as a Type 7, but this can be detected by the date of use. The valuation of this flag cancel is that the 1896 uses are worth \$30.00, with the 1897 date valued at \$100.00. I personally think both 1896 and 1897 uses are very, very scarce. The Type 3 is a top priority on most collectors want lists. Whatever the reason for the scarcity of the Type 3, I think both the 1896 and 1897 uses are undervalued.

The latest date of use reported is 3 January 1897. This is quite unusual, as this date is a Sunday night, at 19-0 (7 p.m.). The illustration shows a portion at the top right of the flag missing. Was it possible damage to the flag

die? If so, this could be the reason for service of this die being discontinued.

The experimental Bickerdike machine was in use at the same time as the Imperial machine with the Type 1 flag cancel, in the no yeardate stage of the dater dial. The illustration shows a Type 1 flag with exactly the same date and time as the late use of the Type 3. The experimental use of the Bickerdike machine apparently was satisfactory to postal officials as the Bickerdike machine was to be used for future flag cancels put into service at Montreal. Type 5 was in use by 10 July 1897, followed by Types 6, 7, 8, and 9.



3. Type 1 Montreal used at exactly the same time as the latest known Type 3

## RECOGNIZED BUYERS OF CANADIAN POSTAL HISTORY



JIM A. HENNOK LTD. IS PLEASED TO ANNOUNCE THE PURCHASE OF THE WORLD FAMOUS CANADIAN SQUARED CIRCLE POSTMARK COLLECTION FORMED BY STANLEY F. COHEN OF BIRMINGHAM, ENGLAND. THIS 15 VOLUME COLLECTION WAS PUT TOGETHER GRADUALLY OVER MANY YEARS AND WAS STEADILY IMPROVED UNTIL IT BECAME THE BEST OF ITS KIND IN THE WORLD. THE SCOPE IS WIDE, INCLUDING DIFFERENT HAMMERS, SUPERB COVERS, INDICIA VARIETIES AND EARLY AND LATE DATES, IN SHORT, EVERYTHING TO DO WITH "SQUARES" IS INCLUDED.

THE NEW SQUARED CIRCLE HANDBOOK WILL BE PUBLISHED SOON AND IS SURE TO GENERATE MORE INTEREST IN THIS ALREADY POPULAR AND ATTRACTIVE ASPECT OF B.N.A. POSTAL HISTORY. PRICES OF THE VERY RARE ITEMS HAVE ALREADY ESCALATED. WE DO HOWEVER, STOCK THOUSANDS OF REASONABLY PRICED, ATTRACTIVE COVERS AND STAMPS, SOME FOR LESS THAN A DOLLAR EACH! WHATEVER YOUR PRICE RANGE, WE PROMISE YOU A LOT OF FUN WITH "SQUARES".

Please write or call us if you wish to purchase or dispose of ANY Canadian Postal History material.

#### JIM A. HENNOK LTD.

43 Adelaide East Toronto, Ontario Canada M5C 1J4 Tel: (416) 363-7757

## BNAPS: THE BUSINESS SIDE

#### **BNAPS ELECTED OFFICERS**

PRESIDENT PAST PRESIDENT VICE PRESIDENT 2nd VICE PRESIDENT

Guy des Riviérés, 71 Rue St. Pierre, Quebec, P.Q. G1K 4A4 Michael Dicketts, 61 Alwington Ave., Kingston, Ont. K7L 4R4 Robert H. Pratt, 7912 N. Beach Dr., Milwaukee, WI 53217 Edmund A. Harris, 620-75 Ave. N.W., Calgary, Alta. T2K OP9 Edward J. Whiting, 25 Kings Circle, Marlvern, PA 19355

James C. Lehr, 2918 Cheshire Road, Wilmington, DE 19810

TREASURER

#### **BOARD OF GOVERNORS**

Ten sittings: Five elected in the even numbered years for four year terms

Serving until Dec. 31, 1982
Lee Brandom Glenn Hansen
Garvin Lohman Trelle Morrow
Clarence Stillions

Serving until Dec. 31, 1984
Leo LaFrance (Chairman of Board)
C. Ronald McGuire Wilmer Rockett
William Simpson Harry Sutherland

## From the Secretary

EDWARD J. WHITING 25 Kings Circle Malvern, Pa. 19355 U.S.A.

REPORT DATE: 1 August, 1981

#### NEW MEMBERS

- \*3984 Kessel, John S., 19925-78th Ave. S.E., Snohomish, WA 98290
- \*3985 Steeves, Dr. A. E., 20 Fleming Dr., Halifax, N.S. B3P 1A9
- \*3986 Boucek, Dr. Richard J., 1 Wilson Dr., Pittsburgh, PA 15202 \*3987 Hinds, Norman C. Jr., Box 456, 19 Inn St., Newburyport, MA 01950
- \*3988 York, David A., 1207 Hillcrest Rd., Akron, PA 17501
- \*3989 Harris, D. Robin, 121 Broad Bay, Winnipeg, Man. R2G OR1
- \*3990 McLaughlin, David Merwyn, 12 Gloucester Pl., Bramalea, Ont. L6S 2E5
- \*3991 Brown, Keith C. V., Clyde Vincett Stamps Ltd., Box 9148 Station F, Calgary, Alta. T2J 5S7
- \*3992 Roushorn, Wilson H.D., W. D. Stamps, P. O. Box 337, Waverley, N.S. BON 250
- \*3993 Herscovici, Seymour J., 230 Sedgefield Ave., Pointe Claire, Que. H9R 1P2
- \*3994 VanOudenaren, Hendrikus, 36 North St., Bobcaygeon, Ont. K0M 1A0
- \*3996 Gardner, Abraham B., 318 Beauregard Heights, Hampton, VA 23669 \*3998 Stratton, John H., 313 St. David St., Stratford, Ont. N5A 1E1
- \*3999 Boone, Mel A., The Canadian Embassy, 220 Hayardon St., P. O. Box 6410,
- Tel Aviv, Israel
  \*4006 Nimmo, Dr. Andrew P., Entomology Dept., Univ. of Alta., Edmonton, Alta. T6G 2E3
- \*4009 Moffat, G. Palmer, 4542 E. Camino de Oro, Tucson, AZ 85718
- 4056 Navary, James T., P. O. Box 15278, Chesapeake, VA 23320
- Hallett, Crispin J., 689 Carney St., Prince George, B.C. V2M 2K5
   Ross, Lewis No., 1500 Howard Ave., Burlingame, CA 94010
- 4069 Behm, Michael, # 32, 201 Erb St. W., Waterloo, Ont. N2L 1V6
- \* Effective June 1980 but not previously published through an oversight.

  Our apologies to these members.

#### APPLICATIONS FOR MEMBERSHIP

(Objections must be filed with the Secretary IMMEDIATELY upon publication)

- HODGE, Ian, P. O. Box 115, Brossard, Que. J4Z 3J1
  D Canada general, Pence issues, Cents issues. Proposed by V. W. Carmichael 2941, Seconded by R. F. Narbonne 2415.
  KUNZLI, Robert H., 1763 Abbott St., Kelowna, B.C. V1Y 1B3
  DC Canada postage complete. Poposed by H. G. Walburn 243, Seconded by D. B. Crane 1139.
  LIVERMORE, Fella F., 519 Olde Greenwich Cr., Fredericksburg, VA 22401
  C Flag Cancels, Exhibition Cancels, Squared Circle Cancels. Proposed by G. J. Noble, 3227.
  KREPP, Juho, Box 1989, Medley, Alta. TOA 2M0
  C Canada & Newfoundland in general, Perfins. Proposed by E. J. Whiting L-61.
- C Canada & Newfoundland in general, Perfins. Proposed by E. J. Whiting L-61. 4103 DAVIS, G. H., R.D. #1, Fawn Dr., Lebanon, NJ 08833
- C Canada mint & used singles, Special Delivery. Proposed by E.J. Whiting L-61.
- 4104 FARREN, James J., 23 Wolverton Ct., Stone Mountain GA 30087 C Newfoundland general, Canada '67 Centennial definitives, Canada varieties. Proposed by E. J. Whiting L-61.
- MOOSE, L. Frederick, 7177 E. Costilla Dr., Englewood, CO 80112
   Newfoundland general, Canada general, New Brunswick. Poposed by E.J. Whiting L-61.
- 4106 CHARLAND, Walter E., 2162 Harbor View Dr., Dunedin, FL 33528 C Elizabeth II mint singles, plate blocks, varieties, '67 Centennial definitives, mint singles, plate blocks, varieties, Officials (OHMS/G), mint & used singles & blocks. Proposed by E. J. Whiting L-61.
- 4107 GIFFEN, Bentley B., 16256 Laguna St., Victoriaville, CA 92392 C Canada covers, precancels, general. Proposed by G. J. Noble 3227, Seconded by C. R. McGuire L-2859.

#### APPLICATIONS PENDING

(Applications pending both publication of the application and Membership Committee concurrence)

4071	Davis, Jack	4087	Utberg, Neil S.
4075	Toulch, Fred C.	4088	Smith, Denis V.
4076	Goodrich, Gil	4089	Douglas, Melvin H.
4077	Towle, Charles L.	4090	Herder, Edward J.
4078	Barie, Michael, J.	4091	Falls, Michael E.
4079	Campbell, Dr. Alexander D.	4092	Faust, Mrs. Joanne B.
4080	Crowther, Alan L.	4093	McInnes, Glenn A.
4081	Parsons, Robert S.	4094	McLaughlin, Harold
4082	Janes, Edwin H.	4095	Newswanger, Carl K.
4083	Reid, Graham	4096	Ellwood, Andrew W.
4084	Freedman, Dr. Murray H.	4097	Holroyd, Brian R.
4085	Singh, Madan Mohan	4098	Perrou, Robert J.
4086	Fallon, Ron		

#### REPLACED ON THE ROLLS

3296 Cherns, Larry J., 6 Arvona Dr., St. Catharines, Ont. L2T 3J4

#### DECEASED

2468	Horning, Dr. W. Clarke, 3175 Sheringham Pl., Victoria, B.C. V8R 3R9
292	Denton, Bert K., Rua dos Cedros, Bloco 2, 3º Esq <sup>o</sup> , 2765 Estoril, Portugal
E-109	Marler, George C., Montreal, Quebec
1850	Rumball, Dr. N. H., Toronto, Ontario

#### **ADDRESS CHANGES**

3999	Boone, Mel A., The Canadian Embassy, 220 Hayardon St., P. O. Box 6410, Tel Aviv Israel
L-2656	Prowse, Rev. G. David, Box 1010, Medley, Alta. TOA 2M0
3831	Bradbury, Ramon E., 105 Hansen Rd. N., Unit 5, Brampton, Ont. L6V 3C9
2661	Wonnacott, Dr. J. Brian, Raleigh Hills Medical Clinic, 6166 South Loop East, Houston, TX 77087
4057	Traquair, R. Scott, 1003-2000 Main St. W., Hamilton, Ont. L8S 4M8
4066	Mackenzie, Margaret P. J., 78 Prince Edward Ave., Pointe Claire, Que. H9R 4C7
3741	Pharo, Gale F., 537 B New Mexico Dr., Stephenville, Nfld. A2N 2W2
308	Wegg, George S., Box 68, Station Q, Toronto, Ont. M4T 2L7
3327	Arthurs, Lawrence D., #16, 185 Woodridge Dr. S.W., Calgary, Alta. T2W 3X7
3729	Evans, Jeffrey S., Box 24224, Seattle, WA 98124
X	Canadian Philatelic Society of Great Britain, Colin Banfield, Librarian,
	32, Coolgardie Avenue, Chigwell, Essex, England

Royal Philatelic Society of Canada, Ms. Roddie Gould, Sec'y., P. O. Box 1054, Station A, Toronto, Ont. M5W 1G5

## CLASSIFIED ADVERTISEMENTS

RATES: 25 words for \$3.00; 10¢ per extra word. Discount of 25% for 4 or more consecutive inserts of the same ad. Full payment must accompany ad copy.

Receipt of advertising copy does not constitute acceptance.

#### FOR SALE

X

LARGE COLLECTION—Canadian plate blocks in matched sets and single corners—20 to 40% discount from Lyman's. Also complete booklets, postal stationery, used stamps, etc. Mint New Zealand, Guernsey and Jersey. Let me know your wants. Good prices and service. Fred Kraemer, Box 504, Kelowna, B.C. Canada V1Y 7P1

#### LITERATURE

OUT OF PRINT OR CURRENT TITLES—We welcome your inquiries. Philately in Print, Box 72, Station 'A', Toronto, Ontario, Canada, M5W 1X4

#### WANTED

CANADIAN POSTAL STATIONERY—wanted to buy or trade, including special order envelopes, railway express cards and precancelled cards. Dick Staecker, 384 Regal Drive, London, Ontario. N5Y 1J7.

NEWFOUNDLAND TOBACCO TAX PAIDS, revenues, pence forgeries wanted. Buy or trade. Steve Bassett, Box 5355, Madison, WI 53705

#### WANTED

CANADIAN PIONEER—and semi-official airmail covers and aerogrammes. Especially require covers flown in British Columbia, 1919-1921, used Canadian aerogrammes and Forces Air Letter Forms to the United Kingdom 1942 to 1980, and Canadian and foreign aircraft crash (interrupted) covers and governmental container envelopes returning interrupted mail to senders. Contact Major R. K. Malott (Retired), 16 Harwick Crescent, Nepean, Ontario, Canada K2H 6R1

CANADA PEACE ISSUE (268-273) on cover, especially high values and officials. Send material, state price/trade wanted. Mike Street, Box 7230, Ancaster, Ont. L9G 3N6.

SUNNY ALBERTA—Still looking for anything in Alberta Cancels and Postal History— Territorial Forward. Keith R. Spencer, 3659—109 Street, Edmonton, Alberta T6J 1C2.

PRECANCELS WANTED: Multiples, covers, better singles. Will buy or trade. Write: D. Marasco, 34047 McCrimmon Ave. Abbotsford, B.C. Canada V2S 2V6

## MARESCH WHERE THE BNA ACTION IS

With a minimum of four Auction Sales a year, we probably sell more proofs, stamps, and postal history of British North America than any other auction house.

As a collector of this material you should be on our mailing list (Canada \$10, U.S.A. \$15, Overseas \$20 per year including realizations).

If you are thinking of selling your treasures, we will put as much love and care into presenting them as you did in collecting.

We also sell British Colonies and Western Europe, and have the experts to look after your stamps properly — after all we have been doing this successfully for over 57 years.

## r. maresch & son

DEALERS IN RARE STAMPS SINCE 1924

330 BAY ST., STE, 703 • TORONTO, CANADA M5H 2S9 • (416) 363-7777



#### "SISSONS AUCTIONS"

One of the best places to buy and sell better Canada and B.N.A. since 1946

UPCOMING AUCTIONS SCHEDULED FOR NOVEMBER 1981 - FEBRUARY 1982

Complimentary Catalogue upon request

Catalogues and Prices Realized \$10 per year (Ontario Residents add 7% sales tax)

Consignments or inquiries welcomed at any time

10% Seller's Commission

## J. N. SISSONS INC.

SUITE 103, MEZZANINE (SHERATON CENTRE HOTEL)
100 RICHMOND STREET WEST
TORONTO, ONTARIO, CANADA M5H 3K6
(416) 364-6003

MEMBER: C.S.D.A., A.S.D.A.